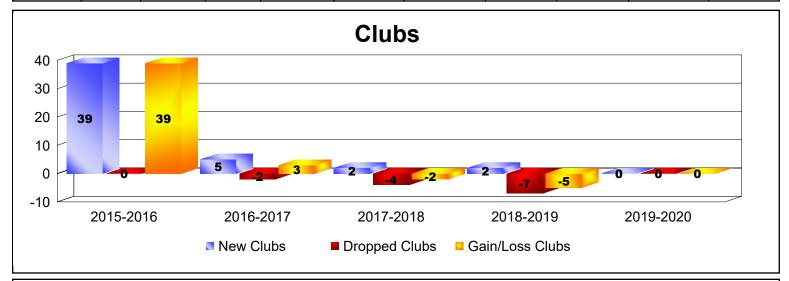
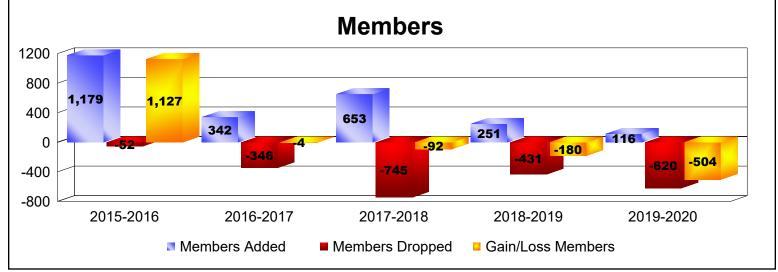
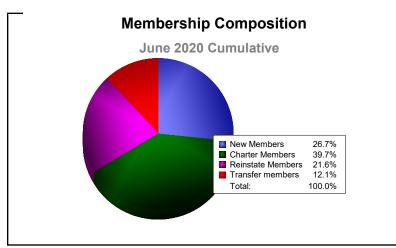
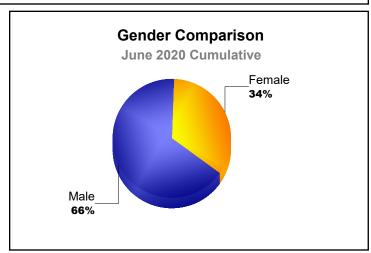
District 391 As of June 2020 Cumulative

Year	New Clubs	Dropped Clubs	Gain/ Loss Clubs	New Members	Charter Members	Reinstate Members	Transfer Members	Total Member Added	Total Members Dropped	Gain/ Loss Members
2015-2016	39	0	39	72	1107	0	0	1179	-52	1127
2016-2017	5	-2	3	173	161	0	8	342	-346	-4
2017-2018	2	-4	-2	429	209	7	8	653	-745	-92
2018-2019	2	-7	-5	73	129	44	5	251	-431	-180
2019-2020	0	0	0	31	46	25	14	116	-620	-504
Average	10	-3	7	156	330	15	7	508	-439	69









MBR0065 Page 1 of 1 7/7/2020 3:45:22AM